

# Manual SMD Pick & Place Series



### **SYSTEM FEATURES**

- Allows gross and fine X,Y,Z & Theta movement while hand and arm are always supported
- Innovative, movable padded hand rest design to alleviate operator fatigue and discomfort
- AutoPick™ feature allows easy pick-up of parts such as melfs and small components from tape
- · Quick changeover for left/right handed operators
- Large work area handles boards up to 16" x 24"

- Optional tape and stick feeders with feeder rack for more efficient component handling
- Precise Digital Dispenser with manual, semi-automatic, automatic and "learn" modes
- Movable, ESD Safe Component Bins slide in close to placement area
- Inline design with track hook-up provides progressive production (Push-Line) capabilities

## The ergonomic solution to manual SMD pick & place



## MPP-10 & 11

- Work area handles board sizes up to 14" x 14"
- Movable, ESD Safe Component Bins slide in close to placement area
- Optional tape and stick feeders with feeder rack for more efficient component handling


### SYSTEM DESCRIPTION

The MPP series allows an operator to accurately and efficiently place SMT components manually. Its patented hand rest and arm assembly alleviates operator fatigue by carrying the operator's hand throughout the entire process. The vacuum tip automatically toggles on and off during component pick-up and placement. The digitally timed dispenser accurately deposits solder paste, adhesives and various potting compounds.

Models MPP-10 and MPP-20 include the complete pick & place function.

Models MPP-11 and MPP-21 include both the pick & place and the four mode programmable dispenser.

All MPP systems come equipped with 40 movable ESD safe component bins (32-1" x 1" and 8- 2" x 2", reconfigurable) which slide in close to placement area, movable padded hand rest, AutoPick™ feature, a left/right handed pick & place head, and an option for tape and stick feeders which can be added at any time.




# MPP-20 & 21

- Large work area handles boards up to 16" x 24"
- Innovative, movable padded hand and elbow rest design to alleviate operator fatigue and discomfort
- Inline design with track hook-up provides progressive production (Push-Line) capabilities



# The ergonomic solution to manual SMD pick & place





# MPP-VC VIDEO DISPLAY SYSTEM

- Enhances overall component placement capabilities
- Simple to attach and set up; easy to operate
- Fully adjustable viewing angle facilitates accurate placement
- Complete system includes 13" color monitor, CCD "lipstick" camera, video controller
- Compatible with all APS manual pick and place systems, models MPP-10, 11, 20 & 21
- Camera view remains focused on PCB during final placement operation



Semi-auto mode for dispensing for a programmed amount of time.

Auto mode is for programmed interval and dispense times.

Learn mode stores real time dispensing for Semi or Auto use.

## **FEATURES & BENEFITS:**

- Membrane keypad with LCD display
- Microprocessor control with 99 menu storage
- Automatic vacuum pull-back feature eliminates drips
- Vacuum pencil to aid in component placement
- AutoPick<sup>™</sup> feature automatically activates vacuum (foot pedal deactivates) during component pick-up and placement
- Compact, portable unit

## **GDV-20 SPECIFICATIONS:**

Power 120/24	40 VAC, 50/60 Hz, 1 amp
Shop Air	30 psi min, 100 psi max
Dimensions	7.5" x 7" x 9"
(190	0 mm x 178 mm x 230 mm)
Weight	5 lbs



# **Manual SMD Pick & Place Series**

### FEATURES AND SPECIFICATIONS

Model:	MPP-20/21	MPP-10/11							
Max PCB size	16" x 24" (406 x 610mm)	14" x 14" (356 x 356mm)							
Overall dimensions	25" x 28.5" x 7" 635 x 724 x 178mm	27.5" x 30" x 9" 700 x 762 x 230mm							
Height with stand	35" (889mm)	Benchtop only							
Power	120/240 VAC, 50/60 Hz, 1 amp	120/240 VAC, 50/60 Hz, 1 amp							
Shop air*	100 psi max.	100 psi max.							
4 mode digital dispenser	MPP-21, yes MPP-20, no dispenser	MPP-11, yes MPP-20, no dispenser							
ESD safe conductive bins STD all models	1" x 1" bins: 64 max 2" x 2" bins: 16 max	1" x 1" bins: 64 max 2" x 2" bins: 16 max							
Stand option	yes	no							
Video Display System option MPP-VC	yes yes								
Slide-line connector kit option	yes 18.5" x 27.7"	no							

<sup>\*</sup>Self contained vacuum available upon request for pick & place

## SYSTEMS AND ACCESSORIES

	710020011120
MPP-10	Manual Pick & Place System
MPP-11	Manual Pick & Place System with Dispenser
MPP-20	Manual Pick & Place System
MPP-21	Manual Pick & Place System with Dispenser
MPP-ST	Stand for MPP-20 and MPP-21
MPP-FR	Feeder Rack for Tape and Stick Feeder
	Video Display System
PTF-8	8mm Tape Feeder for MPP-Series
PTF-12	12mm Tape Feeder for MPP-Series
PTF-16	16mm Tape Feeder for MPP-Series
PTF-24	24mm Tape Feeder for MPP-Series
PST-8	8mm Stick Feeder for MPP-Series
PST-10	10mm Stick Feeder for MPP-Series
PST-14	14mm Stick Feeder for MPP-Series
MPP-BH	Extra board holder
MPP-TR	Storage tray (includes 4 2"x 2" & 16 1" x 1" Bins)
SLC-X	Slide-line connector kit for MPP-20 & 21

### **ACCESSORIES:**



Stick Feeders





Feeder Rack





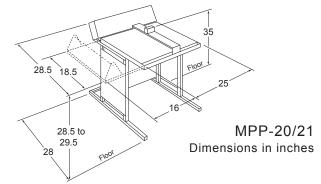






Stand Option

Connector Kit



Manual Placement Rate Comparison Average rate comparison for chip components									
METHOD RA			PLACEMENT TE/HOUR		MAX COST/SMD PLACED @ <sup>\$</sup> 8/HR				
Tweezer			75 to 125		\$ <sub>0.11</sub>				
Vacuum Penc	il		100	) to 15	to 150		\$0.08		
Manual Pick & I	Place	9	400 to 600		\$0.02				
Sample cost comparison**									
Cost/SMD	Х	SI	MD/boa	rd x	Boar	d/lot	=	Cost/lot	
\$0.11	Х		50	Х	10	0	=	\$550.00	
\$0.08	Х		50	Х	10	0	=	\$400.00	
\$0.02	Х		50	Х	10	0	=	\$100.00	

<sup>\*\*</sup>savings vs tweezers is \$450.00 per lot



<sup>\*\*</sup>savings vs vacuum pencil is \$300.00 per lot